


PRODUCTNAME: Encore LED Outdoor Wall Lantern ITEM NUMBER: 55246

Please consult your electrician for hanging fixture and wiring.



8W LED

MADE IN CHINA Page 1 of (2) IMPORTANT:Turn off the power at the main fuse or circuit breaker box before staring installation

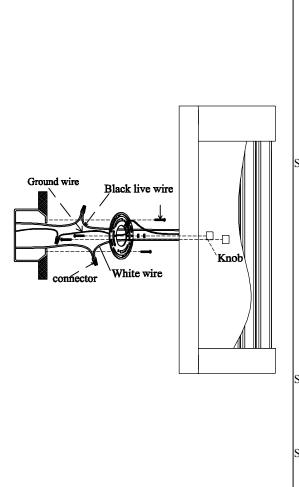


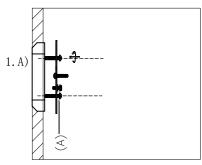


Bracket (A)

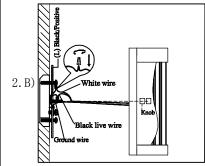
Integral lamp holder (B)

Locate all hardware & components before discarding packing





Step.1 Remove mounting bracket from fixture and install to electrical box.



Step.2 Wire fixture to wires in outlet box.

Black wire is positive, white is neutral, bare wire is ground.

Step.3 Install fixture to mounting bracket using finial knobs.

Cleaning & Care:

Clean with soft cloth and a mild detergent. Do not use abrasive cleaner.